ONE-POT SYNTHESIS OF SUBSTITUTED BENZIMIDAZOLE DERIVATIVES UNDER ULTRASONIC IRRADIATION USING ZnFe₂O₄ REUSABLE CATALYST

Dhanraj Kamble[®]^a, Anil Shankarwar^a, Yuvraj Sarnikar^b, Radhakrushna Tigote^c, Mubarak Shaikh[®]^d, Pravin Chavan[®]^{e*}

 ^a Department of Chemistry, Sarswati Bhuvan Education Society's, College of Science, Paithan gate Road, Gulmandi-03, Aurangabad 431001, Maharashtra, India
 ^b Department of Chemistry, Dayanand Science College, Barshi Road, Prakash nagar, Latur 413531, Maharashtra, India
 ^c Department of Chemistry, Dr. B. A. M. University (Aurangabad) Sub-campus, Near to MIDC-Sector-2, Osmanabad 413501, Maharashtra, India
 ^d Department of Chemistry, Radhabai kale Mahila Mahavidyalaya, near to Tarakpur road Bus stand, Ahemadnagar- 414001, Maharashtra, India
 ^e Department of Chemistry, Doshi Vakil Arts College and G.C.U.B. Science & Commerce College, Goregaon, Lonere-Goregaon Road, Goregaon, Raigad 402103, Maharashtra, India
 ^{*}e-mail: chemistryp141286@gmail.com; phone: (+91 90) 28 137 355

Abstract. An efficient one-pot synthesis of benzimidazole derivatives by the condensation between various *o*-phenylenediamine and substituted aromatic aldehyde using $ZnFe_2O_4$ as a nano-catalyst under ultrasonic irradiation conditions was described. Remarkable advantages of the present synthetic strategy over the previously reported methods are shorter reaction times, higher isolated yields and simple work-up procedure. The presence of electron withdrawing and electron donating groups on the aromatic rings did not affect the yield of the product. The $ZnFe_2O_4$ catalyst was recycled after completion of reaction and was reused.

Keywords: one pot reaction, substituted benzimidazole, ultrasound irradiation, ZnFe₂O₄ catalyst, biological activity.

Received: 01 August 2022/ Revised final: 10 October 2022/ Accepted: 13 October 2022

Introduction

Nitrogen containing heterocycles are of great importance due to the synthetic utility and extensive attention in organic chemistry and benzimidazole is one amongst them [1-3]. The NH group in benzimidazole is very weakly and relatively strongly acidic basic and benzimidazoles are able to form salts [4]. Outstanding uses of benzimidazoles in medicinal as well pharmaceutical fields include treating fungus pathogens, to treat nematode and trematode infection in animals and humans, stopping hyphal growth. Other benzimidazoles play an important role as preservative agents in fruits, paints. textiles. leather industry, papermaking process. Various pharmaceutical drugs have been manufactured from benzimidazole ring such astemizole, as esomeprazole, nitazene, etonitazene, clonitazene, anti-tuberculosis etc. [5-7]. Several authors have reviewed the spectrum of benzimidazole's

pharmacological activity [8-11]. Numerous of its derivatives exhibit pharmacological effects and thus have been promoted in commercialization of medications as shown in Figure 1, therefore there is a continuous inetrest in developing new methods of synthesis and improving the existing ones.

In recent years, various methods have described syntheses of substituted benzimidazoles using several catalysts, such as rose Bengal [12], *p*-tolunesulfonic acid/graphine and *N*,*N*-dimethyl aniline/graphine [13], NH₄Cl [14], [Yb(OPf)₃] [15], In(OTf)₃ [16], FeCl₃ [17], VO(acac)₂ [18], I₂ [19], NH₄OAc [20], nano-catalyst such as COFe₂O₄ [21], Co/SBA-15 [22], ZnO [23], MNPs@Cu-PMT [24], MNP-IL [25], ZnS [26], Co(OH)₂/CoO(II) [27], CuMVs [28] and MIL-53(Fe) [29]. Many of these processes endure limitations, such as extreme reaction conditions, low yields, dreary work-up procedures and co-occurrence of several side reactions.

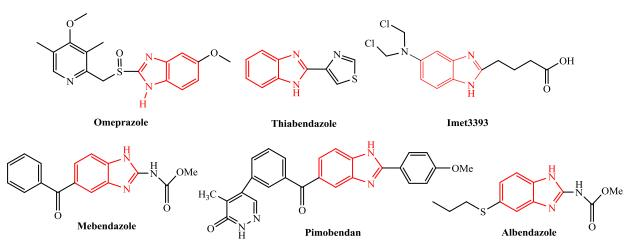


Figure 1. Benzimidazole incorporated drug molecules.

The introduction of green methods to overcome these limitations is still an important experimental challenge. Recently, ZnFe₂O₄ mixed metaloxide nanoparticles have been broadly used modern heterocyclic organic synthesis. in ZnFe₂O₄ is one of the economically efficient, insoluble in organic solvents, easily recoverable, having low surface area, heterogeneous, and inexpensive nanocatalyst [30-33]. Use of ZnFe₂O₄ nanocatalyst in organic synthesis resulted in advantages such several as commercially efficient, yield improvement, time reduction, suitable experimental procedure to work up and easily recovery of catalyst etc. Some examples of synthesized heterocyclic compounds by using ZnFe₂O₄ nanocatalyst are 2,3-dihydroquinazolin 4(1H)ones [34] and pyrano[2,3-d]pyrimidines [35] derivatives. Also, nanocatalyzed reactions in ultrasonic technique have given excellent yield of product within time [36] in comparison to other.

Thus, above mentioned heterocycles having tremendous significance in various areas, organic chemists have challenge to overwhelm them by searching a surrogate for the conventional bases, which can work in water, and to develop efficient methods for this nucleus using milder. non-hazardous and inexpensive reagents. In continuation to the earlier work, herein it is explored the straightforward synthesis of condensation benzimidazoles by of o-phenylenediamine and benzaldehyde under ultrasonication, in hydrated ethanol as a solvent, using ZnFe₂O₄ nanoparticles as catalyst. According to the literature survey, there are no available reports in the literature for the above mentioned procedure.

Herein the aim of this study is the synthesis of benzimidazole derivatives using $ZnFe_2O_4$ nanoparticles as a catalyst under ultrasonic irradiation.

Experimental *Generalities*

chemicals were purchased from All Aura Chemical Laboratory and purified before starting the reactions. The ZnFe₂O₄ nano-catalyst was also purchased from Aura Chemical Laboratory. Ultrasonic bath sonicator conditions were established at: 230 V AC, 50 Hz, liquid holding capacity 5.5 L and temperature 70°C. Melting point values were registered on a SRS Opti-melt instrument and all synthesized compounds were analyzed by means of ¹H and ¹³C NMR spectroscopy (Bruker), using DMSO- d_6 solvent and TMS as internal standard, at 400 and 100 MHz respectively. Electrospray spectrometry ionization coupled to mass method was carried out on ESI OTOF instrument. IR spectra were recorded on a Perkin Elmer FTIR spectrometer using KBr pallets. Elemental analysis was performed on an Elementer-Vario MICRO cube Analyzer Instrument.

General procedure for synthesis of substituted benzimidazole derivatives (3a-j)

The reaction mixture (o-phenylenediamine **1a-c** (0.1 mol), aromatic aldehydes **2a-i** (0.1 mol) and a nano-catalyst in 3 mL of solvent) was ultrasonically irradiated for 30 minutes. The progress of the reaction was monitored by TLC plate using (7:3) ethyl acetate and *n*-hexane. After completion of reaction, 10 mL of ethanol added to reaction mass and was the resulting mixture was stirred for 5 minutes. The obtained solution was filtered to remove the catalyst. The solvent was distilled out under reduced pressure. The product was purified by column chromatography using (1:1) *n*-hexane and acetate. NMR data of synthesized ethvl compounds are presented in supplementary material.

Anti-tuberculosis activity testing

The investigation of *in vitro* antituberculosis activity of synthesized substituted benzimidazole derivatives **3a-j** was carried out by the CLAIRO COMBI method [37]. The synthesized compounds **3a-j** were tested against *M. Tuberculosis* bacterial stain with reference to standard Streptomycin by using Liquefied sterile Lowenstein-Jensen agar media [37].

Results and discussion

An efficient and green protocol for the synthesis of benzimidazoles 3a-j using $ZnFe_2O_4$ catalyst is established. To synthesize the target molecule, ultrasound assisted (70°C) condensation of substituted *o*-phenylenediamine **1a-c** with aromatic aldehydes **2a-j** one-pot synthesis was carried out, according to Scheme 1. To establish the efficiency and advantages of the catalytic activity of $ZnFe_2O_4$, the synthesis was

also carried out in the same reaction conditions (ethanol as solvent, and temperature of 70°C), by using other catalysts (see Table 1). Results demonstrate that the $ZnFe_2O_4$ nano-catalyst is more efficient than the other catalyst (Table 1, Entry 6).

To determine the optimum quantity of ZnFe₂O₄ nano-catalyst, the condensation of o-phenylenediamine (1a) and benzaldehyde (2a) carried out hydrated was in ethanol as solvent under ultrasonic irradiation at 70°C (water as an liquid used in the ultrasonic bath) using variable quantities of ZnFe₂O₄ nano-catalyst as presented in Table 2. In Table 2, Entry 3, the results show that 10 mol% nano-catalyst produced an excellent product of yield. Further increase the concentration of catalyst did not in improve the yields. It was therefore concluded that the optimum concentration of catalyst was 10 mol%.

Table 1

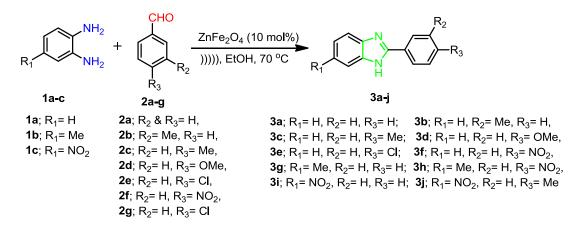
Evaluation of the different catalysts under ultrasonic irradiation conditions for
synthesis of 2 phonyl 14 honzimidezele 30

Entry	Catalyst (10 mol%)	Time (min)	Yield (%)
1.	-	30	25
2.	NH ₄ Cl	30	47
3.	Yb(OTf) ₃	30	60
4.	FeCl ₃	30	40
5.	CdCl ₃	30	20
6.	$ZnFe_2O_4$	30	92

Table 2

Screening of amount of ZnFe₂O₄ nano-catalyst under ultrasonic irradiation for the synthesis of 2-phenyl-1*H*-benzimidazole 3a.

the synthesis of 2-phenyi-inf-benzinhuazore sa.				
Entry	Catalyst (mol%)	Time (min)	Yield (%)	
1.	-	30	0	
2.	5	30	76	
3.	10	30	92	
4.	15	30	93	
5.	20	30	93	



Scheme 1. Synthesis of substituted benzimidazole derivatives 3a-j using ZnFe₂O₄ nano-particles.

Screening of various solvents for model reaction reflux condenser with such as acetonitrile (ACN), ethanol (EtOH), dichloromethane (DCM), dichloroethane (DCE) and water (H₂O), different amounts of product yield observed due to chemical properties of solvent under ultrasonic conditions. In EtOH solvent, the percentage of product yield was excellent (Table 3, Entry 2); maximum yield of product was observed after 28 minutes (3a) [38].

In the next step, the reaction with regard to the temperature parameter was examined. Initially, the reaction was carried out at room temperature and then elevated to 50, 65 and 70°C, respectively. It is observed that the yield of the product was considerably enhanced by increasing the temperature (Table 4, Entries 1-4). Hence, the cyclo-condensation accomplishes smoothly at 70°C and is more efficient with respect to reaction time and excellent yield of the desired product **3a**. After screening the reaction conditions, the synthesis of substituted benzimidazole derivatives (**3a-j**) was carried out by the reaction of different diamines (**1a-j**) with various aromatic aldehydes (**2a-j**).

Thus, substituted benzimidazole derivatives **3a-j** were synthesized using the ultrasonic irradiation method and the yield of reactions were found between 88-92% due to the ultrasonic effect. From that, electron withdrawing substituent of reactants showed slightly higher percentage of product yield. All prepared benzimidazole derivatives **3a-j** showed significant amount of product yield (Table 5).

Table 3

Screening of various solvents under ultrasonic irradiation at 70°C for synthesis of 2-phenyl-1*H*-benzimidazole 3a.

Entry	Solvent	Time (min)	Yield (%)
1.	ACN	30	79
2.	EtOH	30	92
3.	DCM	30	64
4.	DCE	30	71
5.	H_2O	30	0

Table 4

Screening of ultrasonic temperature for synthesis of 2-phenyl-1H-benzimidazole 3a.

Entry	<i>Temperature</i> (°C)	Time (min)	Yield (%)
1.	r.t.	30	20
2.	50	30	65
3.	65	30	85
4.	70	30	92

Table 5

Synthesis of substituted benzimidazole derivatives 3a-j using recyclable ZnFe₂O₄ nano-catalyst.

Sr. No.	lo. Compound	p. Compound Time (min) -		Yield ^a (%)		Melting point values (°C)	
S7. NO.		Time (min)	Found	Reported [Ref.]	Found	Reported [Ref.]	
1.	3a	25	92	90 [38]	285-287	288-290 [38]	
2.	3b	27	90	-	287-289	-	
3.	3c	28	88	-	276-278	-	
4.	3d	24	89	87 [38]	234-236	230-232 [38]	
5.	3e	25	91	-	294-296	-	
6.	3f	22	92	95 [38]	306-308	303-304 [38]	
7.	3g	26	89	90 [38]	245-247	232-233 [38]	
8.	3h	23	90	95 [38]	240-242	235-238 [38]	
9.	3i	24	91	87 [38]	203-205	198-200 [38]	
10.	3j	25	89	-	286-288	-	

Reaction conditions- o-phenylenediamine (0.1 mole), Aromatic aldehydes (0.1 mole), $ZnFe_2O_4$ nanoparticles catalyst (10 mol%), 3 mL ethanol solvent and ultrasonic irradiation for 70°C, ultrasonic bath liquid - water. ^a yield refers to the isolated product, characterized by NMR, IR, MS spectral analysis.

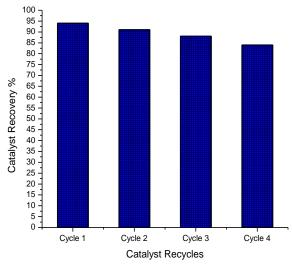


Figure 2. Recyclability of ZnFe₂O₄ nanoparticles catalyst.

Further, the catalyst was recovered by a simple filtration method as shown in Figure 2. The recovered catalyst was implemented again in the optimized reactions 4 times by using 94, 91, 88 and 84% of recovered catalyst. The recycled catalyst gave very good yield of product.

Antituberculosis analysis

Benzamidazoles were showed to detain efficient antituberculosis activity [39]. Hence, the newly synthesized substituted benzimidazole derivatives 3a-j were evaluated for the antitubercular activity by the zone of inhibition method. Streptomicin was used as a reference standard drug. The obtained results show that the newly synthesized substituted benzimidazole derivatives 3a-j possessed moderate antitubercular activity (Table 6) and thus have scope in treating tuberculosis (moderate to good). Among all the synthesized compounds 3a-j, compound 3i exhibited excellent antitubercular activity compared to the standard drug.

Table 6
Anti-tuberculous activity for prepared substituted
hanzimidazolas darivativas 3a. i

benzimidazoles derivatives sa-j.			
Entry	Product	M. Tuberculosis (inhibition	
		zone in diameter mm)	
1.	3a	8	
2.	3b	10	
3.	3c	7	
4.	3d	9	
5.	3e	8	
6.	3f	12	
7.	3g	8	
8.	3h	12	
9.	3i	13	
10.	3j	11	
11.	Standard	14	

Antituberculosis results (Table 6) clearly indicated that the electron withdrawing groups containing benzimidazoles products displayed anti-tuberculous activity as **3i** (13 mm), **3f**, **3h** (12 mm), but not greater than standard (14 mm).

Conclusions

In conclusion, herein is reported the synthesis of substituted benzimidazole derivatives from various o-phenylenediamine, different aromatic aldehydes using $ZnFe_2O_4$ as a recyclable nano-catalyst in ethanol solvent under ultrasonic irradiation conditions. This methodology provides an easier, facile, safe and environmentally benign green protocol synthesis.

The optimized methodology offers reduced reaction time 22 to 28 minutes, recyclability of catalyst up to four cycles with better yields up to 88 to 92%. The main aim of the investigation claims application of ultrasonic irradiation and recyclability of catalyst to synthesize various substituted benzimidazole derivatives by reducing the cost of products, waste and pollution.

All synthesized substituted benzimidazole derivatives exhibited moderate 3c (7 mm) to good 3h (12 mm), 3i (13 mm) anti-tuberculosis activity. Compound 6-nitro-2-phenyl-1*H*-benzo[d]imidazole exhibited excellent anti-tubercular activity comparable to that of the standard drug (14 mm).

Acknowledgments

The authors are grateful to Dr. Arun Kharat, School of Life Sciences, New Delhi, India- 110067, for helping proof-reading the manuscript.

Supplementary information

Supplementary data are available free of charge at http://cjm.asm.md as PDF file.

References

- Teague, S.J.; Barber, S.; King, S.; Stein, L. Synthesis of benzimidazole based JNK inhibitors. Tetrahedron Letters, 2005, 46(27), pp. 4613–4616. DOI: https://doi.org/10.1016/j.tetlet.2005.04.145
- Tatsuta, M.; Kataoka, M.; Yasoshima, K.; Sakakibara, S.; Shogase, Y.; Shimazaki, M.; Yura, T.; Li, Y.; Yamamoto, N.; Gupta, J.; Urbahns, K. Benzimidazoles as non-peptide luteinizing hormone-releasing hormone (LHRH) antagonists. Part 3: Discovery of 1-(1*H*benzimidazol-5-yl)-3-*tert*-butylurea derivatives. Bioorganic and Medicinal Chemistry Letters, 2005, 15(9), pp. 2265–2269.

DOI: https://doi.org/10.1016/j.bmcl.2005.03.030

 Townsend, L.B.; Wise, D.S. The synthesis and chemistry of certain anthelmintic benzimidazoles. Parasitology Today 1990, 6(4), pp. 107–112. DOI: https://doi.org/10.1016/0169-4758(90)90226-t

- Baliharova, V.; Skalova, L.; Maas, R.F.M.; De Vrieze, G.; Bull, S.; Fink-Gremmels, J. The effects of benzimidazole anthelmintics on P4501A in rat hepatocytes and HepG2 cells. Research in Veterinary Science, 2003, 75(1), pp. 61–69. DOI: https://doi.org/10.1016/s0034-5288(03)00033-x
- Lutz, P. Benzimidazole and its derivatives from fungicides to designer drugs. A new occupational and environmental hazards. Medycyna Pracy, 2012, 63(4), pp. 505–513. https://pubmed.ncbi.nlm.nih.gov/22994080/
- 6. Antoci, V.: Cucu, D.; Zbancioc, G.; Moldoveanu. C.: Mangalagiu. V.: Amariucai-Mantu, D.; Aricu, A.; Mangalagiu, I.I. Bis-(imidazole/benzimidazole)-pyridine derivatives: synthesis, structure and antimycobacterial activity. Future Medical Chemistry, 2020, 12(3), pp. 207-222. DOI: https://doi.org/10.4155/fmc-2019-0063
- 7. Mantu, D.; Antoci, V.; Moldoveanu, C.; Hybrid Zbancioc, G.; Mangalagiu, I.I. imidazole (benzimidazole)/pyridine (quinoline) derivatives and evaluation of their anticancer and antimycobacterial activity. Journal of Enzyme Inhibition and Medicinal Chemistry, 2016, 31(sup2), pp. 96-103. DOI: https://doi.org/10.1080/14756366.2016.1190711
- Habib, N.S.; Soliman, R.; Ashour, F.A.; El-Taiebi, M. Synthesis and antimicrobial testing of novel oxadiazolylbenzimidazole derivatives. Pharmazie, 1997, 52(10), pp. 746–749. https://pubmed.ncbi.nlm.nih.gov/9362087/
- Spasov, A.A.; Yozhitsa, I.N.; Bugaeva, L.I.; Anisimova, V.A. Benzimidazole derivatives: Spectrum of pharmacological activity and toxicological properties (a review). Pharmaceutical Chemistry Journal, 1999, 33, pp. 232–243. DOI: https://doi.org/10.1007/bf02510042
- 10. Navarrete-Vazquez, G.; Cedillo, R.: Hernandez-Campos, A.; Yepez, L.; Hernandez-Luis, F.; Valdez, J.; Morales, R.; Cortes, R.; Hernandez, M.; Castillo, R. Synthesis and antiparasitic activity of 2-(Trifluoromethyl) benzimidazole derivatives. Bioorganic and Medicinal Chemistry Letters, 2001. 11(2), pp. 187-190. DOI: https://doi.org/10.1016/s0960-894x(00)00619-3
- 11. Salahuddin; Shaharyar, M.; Mazumder, A. Benzimidazoles: A biologically active compounds. Arabian Journal of Chemistry, 2017, 10, pp. S157–S17.
 DOU: https://doi.org/10.1016/j.arabia.2012.07.017

DOI: https://doi.org/10.1016/j.arabjc.2012.07.017

12. Kovvuri, J.: Nagaraju, B.: Kamal, A.; An efficient Srivastava, A.K. synthesis of 2-substituted benzimidazoles via photocatalytic *o*-phenylenediamines condensation of and aldehydes. ACS Combinatorial Science, 2016, 18(10), pp. 644-650.

DOI: https://doi.org/10.1021/acscombsci.6b00107

13. Sharghi, H.; Asemani, O.; Tabaei, S.H.M. Simple and mild procedures for synthesis of benzimidazole derivatives using heterogeneous catalyst systems. Journal of Heterocyclic Chemistry, 2008, 45(5), pp. 1293–1298.

DOI: https://doi.org/10.1002/jhet.5570450506

- 14. Kathirvelan, D.; Yuvaraj, P.; Babu, K.; Nagarajan, A.S.; Reddy, B.S.R. A green synthesis of benzimidazoles. Indian Journal of Chemistry, 2013, 52B, pp. 1152–1156. http://nopr.niscair.res.in/handle/123456789/20511
- 15. Kedar, M.S.; Dighe, N.S.; Pattan, S.R.; Musmade, D.S.; Thakur, D.; Bhosale, M.; Gaware, V.M. Benzimidazole in medicinal chemistry: an overview. Der Pharma Chemica, 2010, 2(2), pp. 249–256. https://www.derpharmachemica.com/pharmachemica/benzimidazole-in-medicinal-chemistry-anoverview.pdf
 16. Trivedi, R.; De, S.K.; Gibbs, R.A. A convenient
- 16. Invedi, R.; De, S.K.; Gibbs, R.A. A convenient one-pot synthesis of 2-substituted benzimidazoles. Journal of Molecular Catalysis A: Chemical, 2006, 245(1-2), pp. 8–11. DOI: https://doi.org/10.1016/j.molcata.2005.09.025
- Singh, M.P.; Sasmal, S.; Lu, W.; Chatterjee, M.N. Synthetic utility of catalytic Fe(III)/Fe(II) redox cycling towards fused heterocycles: A facile access to substituted benzimidazole, bisbenzimidazole and imidazopyridine derivatives. Synthesis, 2000, 10, pp. 1380–1390.

DOI: https://doi.org/10.1055/s-2000-7111

- 18. Dey, M.; Deb, K.; Dhar, S.S. VO(acac)₂ catalyzed condensation of *o*-phenylenediamine with aromatic carboxylic acids/aldehydes under microwave radiation affording benzimidazoles. Chinese Chemical Letters, 2011, 22(3), pp. 296–299. DOI: https://doi.org/10.1016/j.cclet.2010.10.031
- 19. Gogoi, P.; Konwar, D. An efficient and one-pot synthesis of imidazolines and benzimidazoles *via* anaerobic oxidation of carbon–nitrogen bonds in water. Tetrahedron Letters, 2006, 47(1), pp. 79–82. DOI: https://doi.org/10.1016/j.tetlet.2005.10.134
- 20. Sharghi, H.; Asemani, O.; Khalifeh, R. New one-pot procedure for the synthesis of 2-substituted benzimidazoles. Synthetic Communications, 2008, 38(7), pp. 1128–1136.

DOI: https://doi.org/10.1080/00397910701863657

21. Jithendra Kumara, S.K.; Krishnamurthy, G.; Sunil Kumar, N.; Naik, N.; Praveen, T.M. Sustainable synthesis of magnetically separable SiO₂/Co@Fe₂O₄ nanocomposite and its catalytic applications for the benzimidazole synthesis. Journal of Magnetism and Magnetic Materials, 2018, 451, pp. 808–821. DOI: https://doi.org/10.1016/j.jmmm.2017.10.125

22. Rajabi, F.; De, S.; Luque, R. An efficient and green synthesis of benzimidazole derivatives using SBA-15 supported cobalt nanocatalysts. Catalysis Letters, 2015, 145, pp. 1566–1570. DOI: https://doi.org/10.1007/s10562-015-1546-z

23. Paul, B.; Vadivel, S.; Dhar, S.S.; Debbarma, S.; Kumaravel, M. One-pot green synthesis of zinc oxide nano rice and its application as sonocatalyst for degradation of organic dye and synthesis of 2-benzimidazole derivatives. Journal of Physics and Chemistry of Solids, 2017, 104, pp. 152–159. DOI: https://doi.org/10.1016/j.jpcs.2017.01.007

24. Mobinikhaledi, A.; Moghanian, H.; Ghazvini, S.M.B.H.; Dalvand, A. Copper containing poly(melamine-terephthaldehyde)magnetite mesoporous nanoparticles: a highly active and recyclable catalyst for the synthesis of benzimidazole derivatives. Journal of Porous Materials, 2017, 25, pp. 1123–1134. DOI: https://doi.org/10.1007/s10034.017.0524.0

DOI: https://doi.org/10.1007/s10934-017-0524-9

- 25. Nezhad, E.R.; Tahmasebi, R. Ionic liquid supported on magnetic nanoparticles as an efficient and reusable green catalyst for synthesis of benzimidazole derivatives under solvent and solvent-free conditions. Asian Journal of Green Chemistry, 2019, 3(1), pp 34–42. DOI: http://doi.org/10.22034/AJGC.2018.65743
- 26. Hakimi, F.; Niri, M.D.; Taba,S.H.B.; Golrasan, E. A facile synthesis of benzimidazole derivatives over zinc sulfide nanoparticles as heterogeneous catalyst. Asian Journal of Green Chemistry, 2020, 4(3), pp. 239–248. DOI: http://doi.org/10.22034/AJGC/2020.3.1
- 27. Adharvana Chari, M.; Shobha, D.; Sasaki, T. Room temperature synthesis of benzimidazole derivatives using reusable cobalt hydroxide (II) and cobalt oxide (II) as efficient solid catalysts. Tetrahedron Letters, 2011, 52(43), pp. 5575–5580.

DOI: https://doi.org/10.1016/j.tetlet.2011.08.047

- 28. Kaur, N.; Kaur, S.; Kaur, G.; Bhalla, A.; Srinivasan, S.; Chaudhary, G.R. Metallovesicles as smart nanoreactors for green catalytic synthesis of benzimidazole derivatives in water. Journal of Materials Chemistry A, 2019, 7(29), pp. 17306–17314. DOI: https://doi.org/10.1039/c9ta05441c
- 29. Azadeh, N. Metal-organic framework MIL-53(Fe) as a highly efficient reusable catalyst for the synthesis of 2-aryl-1*H*-benzimidazole. Chemical Methodologies, 2019, 3(6), pp. 704–712. DOI: https://doi.org/10.33945/SAMI/CHEMM.2019.6.8
- Zhang, M.; Liu, Y.-H.; Shang, Z.-R.; Hu, H.-C.; Zhang, Z.-H. Supported molybdenum on graphene oxide/Fe₃O₄: An efficient, magnetically separable catalyst for one-pot construction of spiro-oxindole dihydropyridines in deep eutectic solvent under microwave irradiation. Catalysis Communications, 2017, 88, pp. 39–44.

DOI: https://doi.org/10.1016/j.catcom.2016.09.028

31. Bangale, S.; Jondhale, V.; Pansare, D.; Chavan, P. Reusable $ZnCr_2O_4$ nano catalyzed one pot three-component cycloaddition reaction for synthesis azetidine derivatives of under Polycyclic ultrasound irradiation. Aromatic Compounds, 2021. 41. DOI: pp. 1 - 13.https://doi.org/10.1080/10406638.2021.1983617

- 32. Jadhav, S.; Farooqui, M.; Chavan, P.; Hussain, S.; M. $ZnFe_2O_4$ nano-catalyzed one-pot Rai. multi-component synthesis of substituted tetrahydropyranoquinoline under neat ultrasonic irradiation. Polycyclic Aromatic Compounds, 2022, 42(5), pp. 2067-2075. DOI: https://doi.org/10.1080/10406638.2020.1825005
- 33. Chavan, P.; Salve, A.; Shelke, R.; Pansare, D. A facile synthesis and biological screening of under pyrimidine derivatives ultrasonic irradiations by $ZnCr_2O_4$ nano-particles catalyst. Letters in Applied NanoBioScience, 2022, 2996-3005. 11(1), pp. DOI: https://doi.org/10.33263/LIANBS111.29963005
- 34. Rupnar, B.D.; Kachave, T.R.; Jawale, P.D.; Shisodia, S.U.; Pawar, R.P. Green and efficient synthesis of 2,3-dihydroquinazolin-4(1*H*)-ones in aqueous medium using ZnFe₂O₄ catalyst under microwave irradiation. Journal of the Iranian Chemical Society, 2017, 14, pp. 1853–1858. DOI: https://doi.org/10.1007/s13738-017-1124-y
- 35. Khazaei, A.; Ranjbaran, A.; Abbasi, F.; Khazaei, M.; Moosavi-Zare, A.R. Synthesis, characterization and application of ZnFe₂O₄ nanoparticles as a heterogeneous ditopic catalyst for the synthesis of pyrano[2,3-d] pyrimidines. RSC Advances, 2015, 5(18), pp. 13643–13647. DOI: https://doi.org/10.1039/c4ra16664g
- 36. Chavan, P.; Bangale, S.; Pansare, D.; Shelke, R.; Jadhav, S.; Tupare, S.; Kamble, D.; Rai, M. Synthesis of substituted pyrimidine using ZnFe₂O₄ nanocatalyst *via* one pot multi-component reaction ultrasonic irradiation. Journal of Heterocyclic Chemistry, 2020, 57(9), pp. 3326–3333. DOI: https://doi.org/10.1002/jhet.4048
- 37. Government of India, The Ayurvedic Pharmacopoeia of India. New Delhi: Department of Indian Systems of Medicine & Homeopathy, 2001, Part-1, Vol. II, 155 p. https://cdn.ayush.gov.in/wpcontent/uploads/2021/03/Ayurvedic-Pharmacopoeia-of-India-part-1-volume-IX.pdf
- 38. Ghafuri, H.; Joorabchi, N.; Emami, A.: Zand, H.R.E. Covalent modification of graphene oxide with vitamin b1: preparation, characterization and catalytic reactivity for synthesis of benzimidazole derivatives. Industrial & Engineering Chemistry Research, 2017, 56(22), pp. 6462-6467.

DOI: https://doi.org/10.1021/acs.iecr.7b00182

39. Yadav, S.; Narasimhan, B.; Lim, S.M.: Ramasamy, K.; Vasudevan, M.; Shah, S.A.A.; and Mathur, A. Synthesis evaluation of antimicrobial, antitubercular and anticancer activities of benzimidazole derivatives. Egyptian Journal of Basic and Applied Sciences, 2018, 5(1), pp. 100-109.

DOI: https://doi.org/10.1016/j.ejbas.2017.11.001